RESEARCH ARTICLE | MAY 31 2023

Evaluation of fire resistance of reinforced concrete beams on the basis of use of parametric temperature curves of fire modes **FREE**

Serhii Pozdieiev; Taras Shnal; Petro Kholod; ... et. al

Check for updates

AIP Conference Proceedings 2684, 030034 (2023) https://doi.org/10.1063/5.0120002



CrossMark

Articles You May Be Interested In

Study of fire resistance of reinforced concrete slabs under thermal influence based on the use of the parametric temperature fire modes

AIP Conference Proceedings (May 2023)

Improvement of means for assessing fire resistance of fragments of reinforced concrete structures

AIP Conference Proceedings (May 2023)

Investigation of the temperature impact of fire through the window opening of a house with a flammable facade on elements of adjacent objects

AIP Conference Proceedings (May 2023)





Evaluation of Fire Resistance of Reinforced Concrete Beams on the Basis of Use of Parametric Temperature Curves of Fire Modes

Serhii Pozdieiev^{1, a)}, Taras Shnal^{2, b)}, Petro Kholod^{2, c)}, Svitlana Fedchenko^{1, d)} and Inna Nedilko^{1, e)}

¹ Cherkasy Institute of Fire Safety named after Chornobyl Heroes of the National University of Civil Defence of Ukraine, Onoprienka Str.,8, 18034, Cherkasy, Ukraine
² Institute of Civil Engineering and Building Systems of Lviv Polytechnic National University, Karpinskoho Str., 6, 79013, Lviv, Ukraine.

> ^{a)}svp_chipbbk@ukr.net ^{b)}taras.shnal@gmail.com ^{c)}Petro.F.Kholod@lpnu.ua ^{d)}Corresponding author: svitlanafedchenko@ukr.net ^{e)}kadr2dprz@ukr.net

Abstract. The article considers the calculation method for assessing the fire resistance of reinforced concrete beams under the condition of parametric temperature regime of the fire. Temperature analysis for both parametric and standard fire exposure was performed and the corresponding plastic moments depending on the duration of the fire were determined. On the basis of the conducted research the diagrams of limiting moments for reinforced concrete beams are constructed. These diagrams allow you to check the strength conditions and assess the affiliation of reinforced concrete beams to the appropriate standard class of fire resistance. Using the constructed graphs of dependences of limiting plastic moments on the value of fire duration corresponding to standard classes of fire resistance for reinforced concrete beam, it is concluded that the standard temperature of fire is the most severe and leads to a constant reduction of limiting moment in contrast to others with horizontal branches, due to the descending branch of the calculated temperature of the fire according to the parameters of the room. On average, when using the temperature regimes of fire, determined by the proposed mathematical models, the limiting plastic moments are three times less than the limiting plastic moments determined under the influence of the standard temperature of the fire.

FORMULATION OF THE PROBLEM

In recent decades, a large number of studies on the development of fires, in rooms on full-scale models [1] and small-scale models, which allowed to develop methods of temperature regimes of fires as close as possible to real. The developed methods are reflected in the regulations on the design of building structures in particular to assess the impact of fire [2]. Accordingly, it makes it possible to assess the fire resistance of building structures by temperature regimes of fires close to real [3,4], which will more accurately assess the level of compliance of structures with fire safety requirements and the validity of the fire protection systems of the structure if necessary.

The purpose of this study is to assess the fire resistance of reinforced concrete beams using calculation methods under the parametric temperature of the fire. The objectives of the study were to determine the temperature distribution in the cross section of reinforced concrete beams, to determine and construct diagrams of limiting plastic moments under parametric fire and the temperature regime corresponding to the standard curve temperature - time.

> Reliability and Durability of Railway Transport Engineering Structure and Buildings AIP Conf. Proc. 2684, 030034-1–030034-7; https://doi.org/10.1063/5.0120002 Published by AIP Publishing. 978-0-7354-4501-7/\$30.00

ANALYSIS OF RECENT RESEARCH AND PUBLICATIONS

In the work [5] the review of influence of high temperatures on reinforced concrete designs is given. The reaction of the whole reinforced concrete structures to realistic fires presents even greater challenges due to the interaction of structural elements, the impact of complex structures in full scale on the spatial and temporal changes of exposure, including the cooling phase of the fire. In addition, there is still a serious lack of data from real structures for verification, although some valuable insights can also be obtained by studying the characteristics of reinforced concrete structures in real fires.

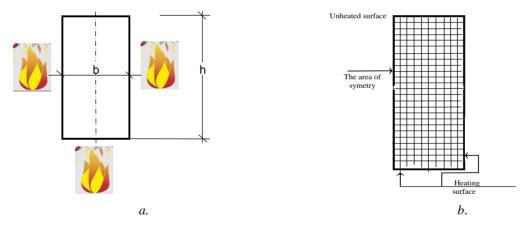
In the work [6,7] it is noted that a reasonable alternative to testing for fire in the near future may be modelling of structures under fire using CAD. The amount of information from the created model far exceeds the results of standard fire tests. The method of modelling of prefabricated reinforced concrete slabs for evaluation of temperature analysis using CAD-system ANSYS is proposed in the work. The adequacy of the simulation environment is confirmed by comparison with experimental data.

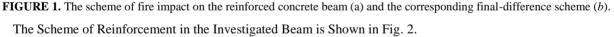
In the work [8,9], a method for estimating the fire resistance of steel structures under the influence of temperature conditions close to real ones is presented. The expediency of such an approach to the assessment of fire resistance in comparison with the temperature effect on the standard curve - temperature-time is shown.

In the work [1] the results of the study of fire development in a three-storey building on the basis of which a parametric model of fire development suitable for assessing the fire resistance of building structures were proposed.

THE MAIN PART OF THE STUDY

To study the temperature distributions along the cross section of reinforced concrete beams under the thermal influence of fire with a mode close to the real one, a calculation technique based on the solution of the nonstationary equation of thermal conductivity was used [2,10]. The section of a reinforced concrete beam with three-sided heating is considered. Schemes of this section are shown in Fig. 1.





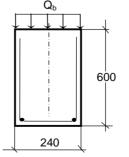


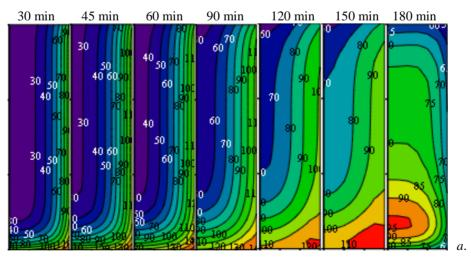
FIGURE 2. Reinforcement scheme in the investigated beam.

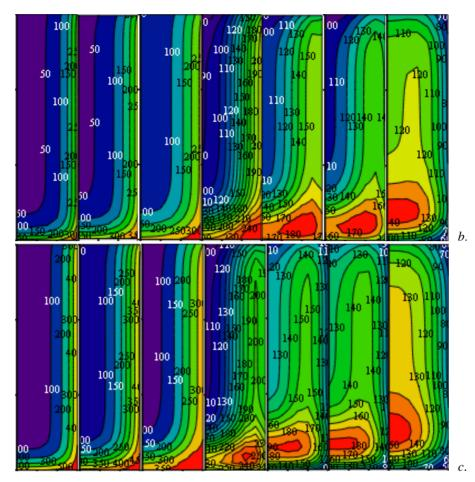
Parameter		Heavy concrete on granite a EN 1992-1-2	
Thermal conductivity $\lambda(\theta), W/(m^{\circ})$		$2-0,2451\frac{\theta}{100}+0,01$	$107 \left(\frac{\theta}{100}\right)^2$
Volumetric specific heat, $c_p(\theta) \cdot \rho$, $J/(m^3 \cdot {}^{\circ}C)$		900ρ when 20°C≤θ≤100°C, (900+(θ-100))ρ when 100°C<θ≤200°C, (1000+0,5(θ-100))ρ when 200°C<θ≤400°C, 1100ρ when 400°C<θ≤1200°C	
Density, kg/m ³		2300	
		2500	
TABLE 2. F	Parameters of boundary	y conditions for reinforced concrete bear	
			ns. Value
TABLE 2. F	Parameters of boundary Mark	y conditions for reinforced concrete bear	
TABLE 2. F Parameter	Parameters of boundary Mark	y conditions for reinforced concrete bear Unit of measurement	
TABLE 2. F Parameter Convective component of the heat transfer	Parameters of boundar Mark He	y conditions for reinforced concrete bear Unit of measurement eating side	Value
TABLE 2. F TABLE 2. F Parameter Convective component of the heat transfer coefficient Degree of blackness of	Parameters of boundar Mark Ηθ α _c	y conditions for reinforced concrete bear Unit of measurement eating side	Value 25

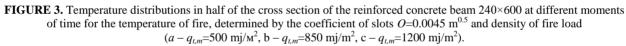
Thermophysical properties of the beam are given in table 1, and the boundary conditions for the boundary value problem are given in table 2.

After the calculation we obtained the temperature distributions along the cross section of the beam at the control points of time corresponding to the standard series of fire resistance classes R 30 - R 120 for the temperature of the fire, determined by the coefficient of slots $O=0.0045 \text{ m}^{0.5}$ and three different combinations of fire load density $(q_{t,m}=500 \text{ MJ/m}^2, 2-q_{t,m}=850 \text{ MJ/m}^2, q_{t,m}=1200 \text{ MJ/m}^2)$.

In figure 3 the temperature distributions along the cross section of the reinforced concrete beam during the temperature exposure to fire of the corresponding standard fire resistance class is shown.







For comparison, similar calculations were performed under the standard temperature of the fire. The results of the calculation in the form of temperature distributions along the cross section of the reinforced concrete beam 240×600 are shown in Fig. 4.

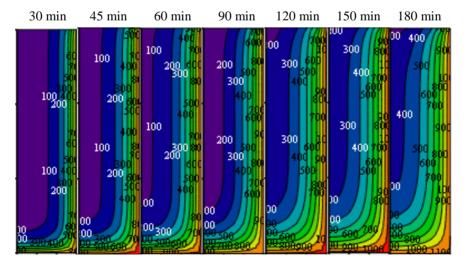


FIGURE 4. Temperature distributions along the symmetrical half of the section of the reinforced concrete beam at different moments of time for the standard temperature of the fire.

The calculation procedures described in the work [2,10] should be used to determine the bearing capacity. Mechanical properties of concrete and reinforcing steel are given in table 3.

Parameter	Reinforced concrete beam
Parameters of reinforcement of edges of a plate of the bottom row	Ø25 A500C
Additional	Ø8 A500C
Concrete class	C 20/25 (B25)

TABLE 3. Characteristics of concrete and reinforced concrete beam reinforcement.

After performing the calculations [2,11], the limiting plastic moments were determined, which are given in the form of graphs of their dependences on the value of the fire duration time corresponding to the standard fire resistance classes in Fig. 5.

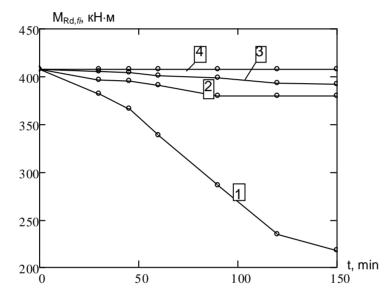


FIGURE 5. Graphs of dependences of limiting plastic moments on value of time of duration of fire corresponding to standard classes of fire resistance for a reinforced concrete beam 240×600 mm at different temperatures of the fire: 1 – standard temperature mode, 2 – temperature mode, calculated at the coefficient of slots O=0.0045 m^{0.5} and density of fire load $q_{t,m}$ =1200 mj/m²; 3 – temperature mode, calculated at the coefficient of slots O=0.0045 m^{0.5} and density of fire load $q_{t,m}$ =850 mj/m²; 4 – temperature mode, calculated at the coefficient of slots O=0.0045 m^{0.5} and density of fire load $q_{t,m}$ =500 mj/m².

The graphs shown in Fig. 5 show that the standard temperature of the fire is the most severe and leads to a constant decrease in the limit moment.

In order to determine the actual limit of fire resistance for reinforced concrete beams by the developed method, it is possible to use the sequence of procedures presented in the form of a diagram shown in Fig. 6.




FIGURE 6. The scheme of the calculation method for assessing the fire resistance of reinforced concrete structures by the developed method.

The developed method can be used to determine fire resistance of any elements of reinforced concrete structures of rectangular cross-section in compliance with the basic recommendations of the standards [2, 11].

CONCLUSIONS

Summing up all the above, we can summarize:

- the temperature distributions in the sections of reinforced concrete structures under the conditions of thermal influence of the fire temperature according to the proposed mathematical models, which are used to determine the distribution of reduced mechanical characteristics were studied;
- ▶ the regularities of limiting plastic moments for monolithic reinforced concrete beams are revealed;
- diagrams of limit moments for reinforced concrete beams, which allow to check the strength conditions and assess the affiliation of these elements of reinforced concrete structures to the appropriate standard class of fire resistance were constructed;
- it is shown that on average, when using the temperature regimes of fire determined by the proposed mathematical models, the limiting plastic moments are three times less than the limiting plastic moments determined under the influence of the standard temperature regime of fire.

REFERENCES

- T. Shnal, S. Pozdieiev, R. Yakovchuk, O. Nekora, Development of a Mathematical Model of Fire Spreading in a Three-Storey Building Under Full-Scale Fire-Response Tests, Lecture Notes in Civil Engineering, *LNCE* 100, 419–428 (2021).
- 2. DSTU-N B EN 1991-1-2:2010 Eurocode 1. Actions on the structure. Part 1-2. General actions. Actions on the structure during a fire.
- 3. S. Fomin, Najaf Ruhollah. Experimental investigation of the fragment of frame building at elevated temperatures, Scientific Journal. 2010, 7 p.
- 4. EN 1363-1:2012 Fire resistance tests Part 1: General requirements, NEQ.
- 5. I. Fletcher, S. Welch, Behaviour of concrete structures in fire, Environmental Science, Physics. Experimental Thermal and Fluid Science, 37–52 (2007).

- 6. Dao Duy Kien, Do Van Trinh, Khong Trong Toan, Le Ba DanhFire Resistance Evaluation of Reinforced Concrete Structures, 5th International Conference on Green Technology and Sustainable Development (GTSD), 2020, pp. 588–592.
- T. Lennon T, D. Moore, Y. Wang, K. Bailey, Designer's Guide to EN 1991-1-2:2002, EN 1992-1-2:2002, EN 1993-1-2:2002 and EN 1994-1-2:2002: Guidelines for the design of fire protection for steel, reinforced concrete and concrete structures of buildings and structures in accordance with the Eurocodes: per. from English. T. Lennon and others; ed. Series H. Gulvanesyan; Ministry of Education and Science Ross. Federation, FGBOU VPO "Mosk. state builds. un-t"; scientific ed. per. V.M. Roitman, I.A. Kirillov, A.I. Plotnikov; 2nd ed., Moscow MGSU,2013.-196 p.
- 8. T. Shnal, S. Pozdieiev, O. Nuianzin, S. Sidnei, Improvement of the assessment method for fire resistance of steel structures in the temperature regime of fire under realistic conditions, Materials Science Forum, 2020, 1006 MSF, pp. 107–116.
- 9. V. Roitman, Engineering solutions for assessing the fire resistance of projected and reconstructed buildings, V.M. Roitman. Fire safety and science, Moscow, 2001, 382 p.
- 10. EN 1993-1-2:2005 Eurocode 3: Design of steel structures Part 1-2: General rules Structural fire design.
- 11. T. Shnal, Development of Scientific Bases of Calculation Estimation of Fire Resistance of Building Designs Under Conditions of Influence of Parametric Temperature Modes of Fires: Theses for the Degree of Doctor of Sciences. Lviv, 2019. – 395 p.